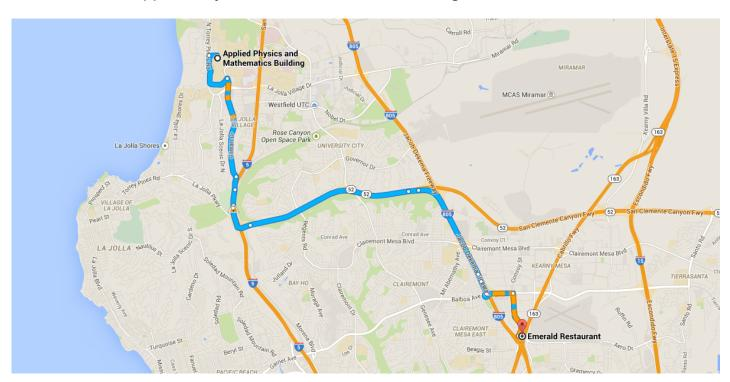


Directions from Applied Physics and Mathematics Building to Emerald Restaurant

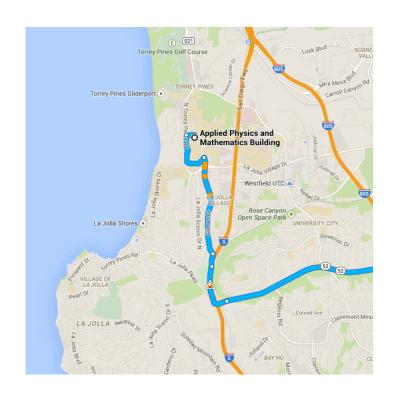


O Applied Physics and Mathematics Building

San Diego, CA 92161

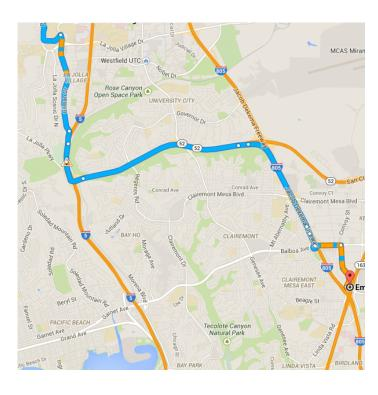
Get on I-5 S from Scholars Dr S and Gilman Dr

		2.9 mi	/7 min
†	1.	Head west on Muir Ln	
			0.1 mi
T	2.	Muir Ln turns slightly left and becon Scholars Dr S	nes
			0.8 mi
L	3.	Turn right onto Gilman Dr	
			1.7 mi
X	4.	Turn right to merge onto I-5 S	
			0.2 mi



Take CA-52 E and I-805 S to Balboa Ave. Take the Balboa Ave exit from I-805 S

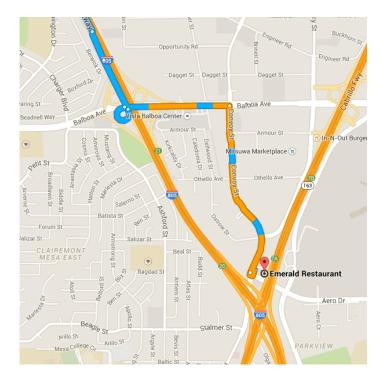
		6.2 m	i / 6 min
*	5.	Merge onto I-5 S	
r	6.	Take the CA-52 E exit	- 0.3 mi
†	7.	Continue onto CA-52 E	- 0.6 mi
r	8.	Take the Interstate 805 exit	- 2.8 mi
7	9.	Keep right at the fork, follow signs f 805 S/National City/Chula Vista an merge onto I-805 S	d
ř	10.	Take the Balboa Ave exit	- 1.8 mi - 0.1 mi
4	11.	Keep left , follow signs for Balboa <i>A</i>	Avenue
L	12.	Keep right , follow signs for Balboa E/CA-274 and merge onto Balboa	



Follow Balboa Ave to Convoy St

1.3 mi / 3 min

*	13.	Merge onto Balboa Ave	
L →	14.	Turn right onto Convoy St	0.5 mi
	15.	Make a U-turn at Aero Dr i Destination will be on the right	0.8 IIII
			209 IL



Emerald Restaurant

3709 Convoy St, San Diego, CA 92111

These directions are for planning purposes only. You may find that construction projects, traffic, weather, or other events may cause conditions to differ from the map results, and you should plan your route accordingly. You must obey all signs or notices regarding your route.

Map data ©2014 Google